



IRISH CATTLE BREEDING FEDERATION



Irish Cattle Breeding Federation Society Limited (ICBF)

Table of Contents

SUMMARY of 2018	3
MISSION	4
Genomics Genomic Services Dairy Genomics Dairy Females Beef	4
Genetic Evaluations	5
Common to Beef and Dairy Dairy Specific Beef Specific Interbeef	
Cattle Breeding Services	6
Services to Herd Books Milk Recording Electronic Data from Farms Electronic Data from Technicians Health and Disease Service HerdPlus® Sire Advice Advisory Support Service Milk Processors	
Breeding Schemes	8
G€N€ IR€LAND® Dairy and Beef Genetic Gain – Dairy Tully Genetic Gain – Beef Beef Gene Ireland	
Financials	9
2018 Results	
Resources	10
International	10
Support	10
Future Prospects	11
Financial Statements for Year Ended 31 Dec 2018	12





SUMMARY of 2018

ICBF exists to benefit our farmers, our agri-food industry and our communities through genetic gain. We do this through the delivery of high value, low cost services from the cattle breeding database, by developing and applying science and technology to ensure our farmers and industry make the most profitable and sustainable decisions. The overall trends being delivered through genetic improvement continue to be very positive and are delivering real value for money for farmers and the industry.

On both dairy and beef, we continue to be focused on providing a breeding infrastructure that is facilitating improved profitability and sustainability of the sectors.

In 2018 the major contributions ICBF made towards the profitability of farmers and the agri-food industry included:

- On-going increases in the genetic merit of our dairy (EBI) and beef (Eurostar) cattle population
- The continued high usage of genomically selected (GS) bulls in dairy cattle breeding, (>80% in 2018) with an increase in the numbers of females genotyped
- Delivery on behalf of the Department of Agriculture (DAFM) of the Beef Data and Genomics Programme (BDGP). The trends emerging in beef breeding are very encouraging with genetic gain now being seen on the Replacement Index after many years of zero improvement.
- On-going participation in the HerdPlus® service to of 26,000 Beef and Dairy herds
- Continuation of the Maternal Beef Breeding Programme, including the continued use of Tully in its role as a performance test centre for commercial cattle.
- Introduction of a new Dairy Beef Index to help improve the quality of beef from the dairy herd
- On-going engagement with the dairy processors on the Coop Performance Reports and the use of the ICBF database in their strategic planning efforts
- Provision of the background information system to support the Animal Health Ireland (<u>www.ani-malhealthireland.ie</u>) national health programmes.

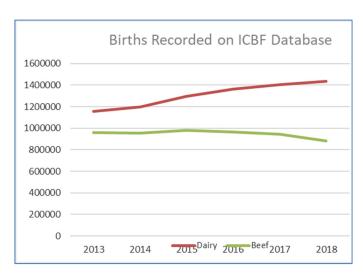


Figure 1

In 2018, 73,693 herds, with 2.35 million calvings (dairy and beef) (Figure 1) were participating in one or more aspects of the ICBF database.

The 2018 Beef Data and Genomics Programme, which followed on from the 2017 Programme, has continued to enhance the amount of data on beef cattle (as well as providing genotypes) in Ireland and has enabled substantial further progress in the development of our genetic evaluations for traits relevant to beef cattle in Ireland.

The ICBF cattle breeding database continues to improve the scope of both beef and dairy genetic evaluations. As in previous years, 2018 saw the AI companies purchasing Irish bred Holstein Friesian bulls for subsequent progeny testing through the G€N€ IR€LAND® dairy program. They also continued to facilitate the wide use of GS bulls at a young age. The Irish dairy industry is benefiting from rapid genetic gain giving rise to cows that are more productive, more fertile and more robust. In 2018 beef genetic evaluations for calving, docility, direct weaning weight, carcass, maternal milk and female fertility all benefited significantly from the extra data collected through the Department of Agriculture schemes, as well as data received from a variety of other sources. As beef and dairy breeding decisions are increasingly based on genetic evaluations, the opportunity for increased profitability of beef and dairy farming is being advanced.

Thanks to continued strong support from DAFM, the restoration of the full tag contribution from farmers, and robust service income from our service providing partners, ICBF ended the year with a financial surplus.

Our research has shown that those herds who are fully engaged across the range of cattle breeding services are more profitable. Thus, ICBF continues to focus on increasing farmer uptake of those recording and breeding services that give them the greatest economic returns. The focus on how this will be done is through greater engagement with the service providers and industry stakeholders. ICBF's development effort is increasingly focused on streamlining the flow of data from all sources, while improving the quality of the information returned to farms. Initiatives with industry partners are being undertaken to use the ICBF database to provide better quality information to improve decision-making at farm, service providers, and industry, research and breeder levels.

MISSION

ICBF exists to benefit our farmers, our agri-food industry and our wider communities through genetic gain. We do this by the application of science and technology to ensure that our farmers and industry make the most profitable and sustainable decisions. Genetic improvement comes about when the parents of the next generation are genetically superior to their contemporaries. Bringing about improvement requires:

- Identification, ancestry and quantitative data on those traits of importance for large numbers of animals in each generation.
- A genetic evaluation system to identify the genetically superior animals in each generation. On-going investment in quality controls on the genetic evaluations will be required as more and more of the industry relies on them.
- A breeding scheme design that ensures the required data is available, and that farmers use genetically superior animals in each generation.
- Well informed farmers and industry partners who willingly provide accurate data from their own farms and make full use of the information available in their breeding and farm management decisions.

Genomics

Cattle breeding continues to undergo a transformation as a result of the use of genomics. This technology is enabling Ireland to be at the forefront of cattle breeding developments internationally.

That Ireland is able to lead in the exploitation of genomic technology is a consequence of a number of key factors.

 The availability of large volumes of phenotypic data on large numbers of animals in the ICBF database

- Having access to highly skilled and well-motivated technical staff in both ICBF and Teagasc.
- Partnerships with international collaborators that are providing access to knowledge, technology and research material.
- The creation of one of the world's biggest databases of genomic and phenotypic data.
- Access to the ICBF database and genetic evaluation system, to support the research and, roll out subsequent genomic services to the industry
- Dairy and beef farmers who are convinced of the merits of the EBI and Eurostar Indexes respectively and use them as the main basis for selecting AI sires and stock bulls.
- A forward looking AI breeding industry that responds quickly to the availability of new evaluation models and breeding technology and is willing to invest to help them better meet the needs of Irish farmers.

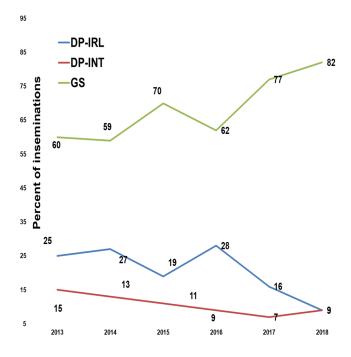
Genomic Services

ICBF continues to develop the infrastructure to enable the Irish cattle breeding industry to fully exploit the benefits of genomic information while at the same time minimising costs. During 2018 the focus continued to be on enhancing the systems and services to support the process from selecting a calf for genotyping through collecting a tissue sample, to sending the sample to the lab for testing, to receiving the genotype back into the ICBF database, to incorporating the genomic information in the genetic evaluation for the animal and finally, to the distribution of the results. One of the critical elements we focused on in again in 2018 was on reducing the turnaround times. The 2018 Beef Data and Genomics Programme played a large part in the genotyping of over 350,000 animals, with the US the only country in the world doing more genotyping.

Dairy Genomics

2018 saw the on-going roll-out of genomic selection for dairy cattle. In spring 2018, 82% of recorded dairy inseminations were from such bulls. Refer to figure 2 for a summary of the EBI and uptake over the last number of years.

Figure 2. Percent of inseminations for daughter proven in Ireland (DP-IRL), daughter proven internationally (DP-INT) and genomically selected (GS) bulls



Dairy Females

Despite the challenges with weather during 2018, we saw on-going genotyping of dairy females by farmers. Many farmers now see the genotyping of young stock as a routine part of running their dairy enterprise. As the cost of genotyping continues to fall, we are looking to increase levels of genotyping of heifers by farmers significantly.

Beef

The development of genomic selection for beef cattle breeding has progressed again in 2018. The continued roll-out of the Beef Data and Genomics Programme by DAFM has seen a major shift in the level of Beef Genotyping and we are now seeing genetic progress on the Replacement Index, delivering on the promises of the scheme.

Genetic Evaluations

Our overall goal is to ensure the ready availability of accurate genetic evaluations for all traits, breeds and animals (national & international) of significance to Irish cattle farmers.

Our strategy is spread over traits common to beef and dairy, and those specific to dairy or beef.

Common to Beef and Dairy

Our strategy for traits common to beef and dairy is to research, develop, implement and continuously improve across-breed evaluations that make optimal use of all national and international data relevant to calving, fertility, survival, beef production, and suckler-cow maternal traits.

Having started in 2005, across breed genetic evaluations for a wide range of calving and beef traits are routinely provided to the Irish cattle breeding industry. These evaluations enable animals of all breeds (beef and dairy) to be compared with each other for many traits including direct and maternal calving ease, gestation length, calf mortality, carcass weight, carcass grade, carcass fat score and mature cow live weight. These developments have been made possible by the widespread use of the animal events recording system by farmers to report calving details, and by access to mart and slaughter records from the industry.

Dairy Specific

Our goal for the dairy herd is to continuously enhance the accuracy and relevance of the EBI (Economic Breeding Index) as a guide for breeding dairy replacements. We are also seeking to continuously improve genetic evaluations for all the current traits and introduce new traits as the research allows.

The EBI has been the subject of significant on-going research during 2018, with the aim of ensuring its long term relevance and continue to improve accuracy levels

Beef Specific

Our strategy is to research, develop, implement and continuously improve the accuracy and relevance of the EuroStar index as a guide for beef breeding decisions. Throughout 2018, the Beef Data Programme and Beef Genomics Scheme played a key role in building the data set on which genetic evaluations are based. This was critical, as an on-going supply of quality data is critical to building confidence around the genetic evaluations for the beef traits.

Interbeef

ICBF is playing an important leadership role in the development of Interbeef to facilitate the international evaluation of beef breeds and traits. In 2018, continued progress was made around the weaning weight evaluations and calving evaluations and incorporating them into domestic evaluations.

Cattle Breeding Services

The level of participation in cattle breeding services continues to grow. This firstly benefits herd owners who are now using breeding stock that give greater farm profitability. It is also providing a substantial benefit to ICBF's members who are enjoying increased service uptake, with the benefits that an integrated database brings. This in turn provides valuable data and service income to ICBF.



Figure 3. Cattle breeding participation (millions).

Services to Herd Books

There was on-going development in relation to the herdbook processing service in 2018. The progression towards the genotyping of all herdbook registered animals continues, with a number of herdbooks now genotyping all pedigree males as well as any first calved pedigree females.

Milk Recording

ICBF's strategy is to work closely with its milk recording members, and to make full use of new technology to reduce labour, reduce inconvenience for farmers and to reduce the cost of recording. Our long term goal is to help the service providers increase usage of milk recording to 10,000 dairy herds.

In 2018 the uptake of milk recording was slightly ahead of 2017. Milk recording levels were at 0.68 million cows (across 6,200 herds. The development of an App in 2018 that recorders use on farm was a significant development, removing paper and helping increase turnaround times in the process.

The EDIY (electronic do-it-yourself) service continues to work well for farmers because it reduces

the cost of getting into milk recording by allowing the rental of meters. The cost of the EDIY meters, while relatively high on a unit basis, is minimised through achieving high utilisation over many farms. This service has continued to attract herds to milk recording as well as taking the place of the conventional recording service. 35% of herds milk recorded in 2018 were recorded under the EDIY service.

Electronic Data from Farms

Our strategy is to work closely with service-providing members to expand farmer electronic data recording through the introduction of new recording systems and the integration of data from electronic systems at farm level to the ICBF database. Results for 2018 again show growth in ICBF website usage. The bull search on the ICBF website was used for over 4 million searches in 2018, a 20% increase on the 2017 figures. The development of our website (pc and mobile versions) and Apps to collect data directly from farms, when coupled with the wide range of links to DAFM, and other systems, provides great potential to reduce the cost of animal events recording and processing, while, at the same time, reducing error levels and providing farmers with a more responsive information service.

Electronic Data from Technicians

In close collaboration with AI members and other AI field service licence holders, a handheld computer based system for recording AI technician inseminations was launched in 2006. In 2018, some 890,000 inseminations were recorded through this system, an increase as a result of more technicians using the service.

This system has eliminated delays due to processing dockets while at the same time providing farmers with near real-time information for mating decisions. The facility for avoiding inbred matings has proven to be particularly useful in matings where comprehensive data is available for bulls and cows.

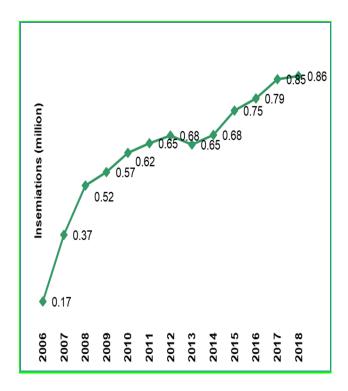


Figure 4. Inseminations recorded via Al Handhelds.

Supporting Health and Disease Services

Our strategy is to extend the genetic indices to include a greater focus on the Animal Health and Welfare traits. This has become an area of increasing focus for ICBF and our service providers as we move towards better evaluations for all 'Cost of Production' traits. Our relationship with Animal Health Ireland continues to be particularly constructive in delivering value for the Irish industry. In 2018 this included the provision by ICBF of the key information system infrastructure for the AHI National Programmes.

HerdPlus®

In September 2006 the HerdPlus® service for dairy herds was launched with the goal of providing dairy herd owners with management information that they would find valuable. In 2007 the service was extended to beef herds. The HerdPlus® service is built around genetic evaluations and reproduction information on a whole-herd basis. By focusing on the needs of farmers, ICBF has been able to design, build and market a service that dairy and beef farmers are finding particularly good value for money.

The HerdPlus® service has enabled ICBF to save on costs associated with providing information (e.g. EBI reports, breeding charts, and cow reports) to farmers who did not require it and to generate income by providing information to those farmers who value it.

Sire Advice

To ensure farmers have ready access to breeding advice, ICBF's strategy is to ensure a sire advice facility is available to all cattle farmers to guide the selection of the most suitable sires for use in their herds, and to ensure that cows are mated to those sires that give the best economic returns in the future.

The service, first introduced in spring 2007, had a significant revamp in 2018. It has been progressively enhanced on the basis of farmer feedback and the service for spring 2018 incorporated the most recent suggestions.

Criteria used in the advice include; avoidance of inbreeding, minimization of risk from lethal genes and maximization of future profits from the resulting progeny. The information is provided to the farmer, the farmer's breeding adviser(s) and is downloaded to the handheld computers used by AI technicians.

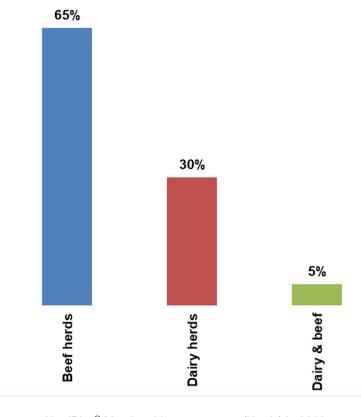


Figure 5. HerdPlus® Membership percentages (Herds) in 2018.

Advisory Support Service

ICBF is providing an information service to Teagasc advisors, private advisors, ICBF service providers and Veterinarians. The service provides advisors with access to herd reports (with herd owners' permission) along with discussion group information and analyses of herd performance statistics. This service reduces

the amount of time advisors need to spend on gathering and analysing data, thus freeing up time for focusing on farm management decisions.

Milk Processors

The Coop Performance Report, which has been developed in partnership with milk processors, continued to be very popular in 2018. This service makes use of data held in the respective databases (ICBF and processor) to provide herd owners with information that allows them to assess the performance of their herd on a number of key performance indicators.

Breeding Schemes

ICBF's strategy is to ensure that the cattle breeding industry achieves optimal economic returns for Irish cattle farmers. This requires a clear understanding of both optimal breeding scheme design and the currently operating design for each breed of cattle in Ireland. Further, it implies that ICBF will then seek to ensure the industry moves towards the optimal design. This approach is most advanced for the Holstein Friesian breed, and huge credit must go to the indigenous AI companies and IHFA for the proactive approach they have taken to genotyping large volumes of animals.

G€N€ IR€LAND® Dairy and Beef

Our strategy is to work closely with NCBC, Dovea and other AI organisations to provide support for bull selection and progeny testing, in tightly targeted herds, in order to achieve the optimal design for dairy and beef breeds in Ireland.

In 2005 and 2007 respectively for dairy and beef, the G€N€ IR€LAND® progeny test schemes were launched in collaboration with the AI industry. The number of bulls progeny tested and herds participating remains strong. Genomics has led to a stabilising in the overall numbers of bulls being tested.

Genetic Gain – Dairy

A strong rate of genetic gain seen over the past few years has been maintained due to the continued use of genomic selection.

The net impact on the future national dairy herd is improved profitability from increased milk production (increased protein, increased fat and no increase in water), and improved fertility (shorter calving intervals) from more robust cows (greater survival).

These improved trends are a direct result of ICBF's efforts and demonstrate that ICBF is delivering, in conjunction with the cattle breeding industry, on its

mission of increasing the rate of genetic gain in Irish dairy cattle.

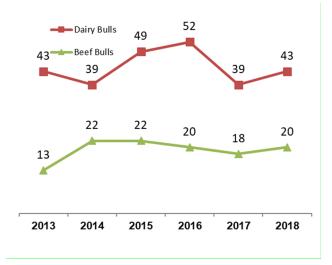


Figure 6. Bulls tested in G€N€ IR€LAND® dairy and beef progeny test programs.

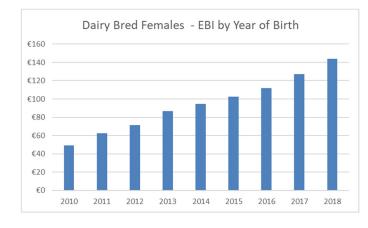


Figure 8. EBI averages by birth year for females

Tully

The role of Tully was significantly changed at the end of 2012 with the change to testing commercial cattle rather than pedigree bulls. It continues to provide extremely valuable data to the industry. Continued investment from DAFM in a new electronically feed measurement system has improved efficiency at the centre. 2018 also saw the first introduction of Methane measurement systems. It has proven to be a very worthwhile exercise with excellent cooperation between ICBF, Teagasc, and the meat processors to ensure that the maximum amount of data is captured from those animals.

The future role of Tully is also an integral element of $G \in \mathbb{N} \in IR \in LAND^{\otimes}$.

Genetic Gain - Beef

Genetic progress in the suckler herd has turned around and significant gains are now begin made.

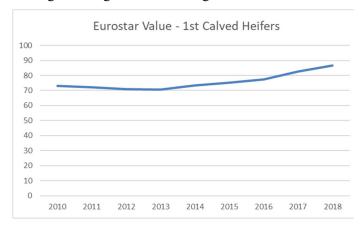


Figure 9. Replacement index (€) for Suckler females by year of first calving

Beef Gene Ireland

The Beef Gene Ireland programme continues to make good progress.

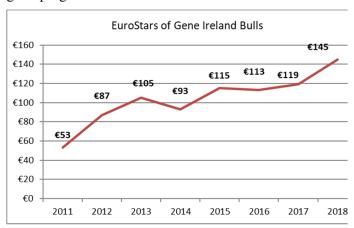


Figure 9. Replacement index (€) for Gene Ireland Beef Rulls

Some of the initiatives on beef are as follows:

- Performance Recording Programme. This element of the Beef Gene Ireland programme was designed to (a) achieve more accurate and complete data in beef breeding herds and (b) place more emphasis on maternal traits in pedigree beef breeding. We saw excellent progress in this regard in 2018, with over 700 herds now participating.
- G€N€ IR€LAND® Beef Progeny Testing Scheme. The model by which the progeny testing is carried out underwent a significant change in 2013. In 2018, ICBF continued to buy the bulls

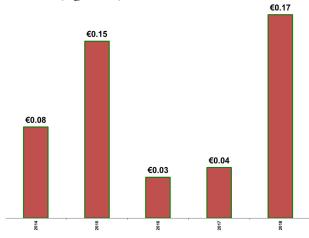
for testing from breeders, in consultation with the breed societies, commercial farmers, and the AI industry.

- **Genomics.** DAFM's Beef Data and Genomics Programme, a huge initiative by international standards, has moved the level of genomics data on beef animals to a new level.
- **Meat Technology Ireland** has a number of elements that ICBF are centrally involved in, especially in relation to Tully and the work we do with Slaney Meats on Meat Eating Quality.

Financials

2018 Results

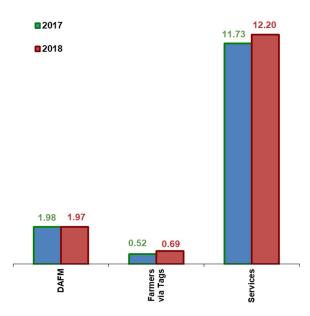
The final audited result for 2018 is a surplus of €169,000 which compares with a surplus of €42,000 for 2017 (figure 10).



In 2018 ICBF income included contributions from the following sources:

- DAFM in the form of a Grant, BDGP Scheme costs, and Cattle Breeding Infrastructure contributions to infrastructure projects. Cattle Breeding Infrastructure funds made contributions towards G€N€ IR€LAND®, and projects for the development of genetic evaluations and the development of systems for collecting data and reporting information to farmers.
- Cattle farmers through the Tag Contributions
- The cattle breeding industry, DAFM, and farmers through service fees,

Figure 11 Revenue in € million.



These funds cover the cost of on-going operations and the cattle breeding infrastructure projects undertaken in 2018 as outlined in the audited accounts.

Resources

ICBF is using a number of resources in pursuit of its mission. These include:

People

ICBF is fortunate to have a group of highly skilled, energetic and committed people, who in 2018 have but in a huge effort to deliver on-going value to Irish Farmers and the wider industry.

Offices

ICBF's main office and database computers are based at Highfield House which is a property owned by Shinagh Estates Limited (SEL) near Bandon, Co. Cork, The accommodation is rented from SEL.

Tully

The Bull Performance Test Centre at Tully. Co. Kildare is leased from DAFM. These facilities are capturing strategically important profitability and carbon footprint related data for the industry and have benefited from significant investment from Cattle Breeding Infrastructure Funds in new feed bins in recent years.

Database Computers

ICBF's database runs on computers located in Highfield House and Shinagh House. The ICBF database is constantly undergoing development and upgrades in order to keep on top of the ever growing requirements associated with increased volumes of data, especially in the era of genomics and big data.

EDIY Calibration Laboratory

This laboratory, located in Bandon, houses specialist equipment, which is used to ensure the EDIY electronic milk meters used by the industry are performing according to specification.

International

ICBF maintains a number of important international linkages including:

- providing leadership for the development of international beef genetic evaluations through the ICAR Interbeef Working Group,
- participation in international research forums including EAAP, and
- participation in international research collaborations including the European Wide EEIG spectral data project.

This international network enables ICBF to keep up to date with scientific developments relevant to Irish cattle breeding.

Support

ICBF wishes to acknowledge and express its appreciation for the support and co-operation received from a large number of individuals and organisations. The relationships we have with the cattle breeding service providers are crucially important in delivering the benefits at farm level. The collaborative nature of ICBF's activities depends to a large extent on the goodwill of its membership, the wider agricultural community and cattle farmers.

The leadership and support provided by DAFM has been a key to the success of ICBF. DAFM has long recognised the value that can be created through the availability of a well-integrated cattle breeding database.

The financial support provided through the Cattle Breeding Infrastructure Funds towards the creation of an efficient cattle breeding infrastructure is now delivering benefits to farmers, to the cattle breeding industry and to the wider community. We wish to acknowledge this support and express our appreciation for the leadership and vision that DAFM provides to our industry and cattle breeding in particular.

Future Prospects

2018 has been a year where we have continued to exploit the new cattle breeding technologies for the benefit of Irish farmers. A new strategic plan has us focused on meeting the very real challenges ahead in keeping up with the world's best in terms of the use of data and technology.

However, the key to ICBF's success remains the same - the application of good science, a focus on the needs of farmers, working closely with our stakeholders and a 100% commitment to delivering by a talented and dedicated team.

We are most fortunate to operate in an environment where ICBF's vision is shared by our Board, our members, DAFM, and, most importantly, Irish Farmers.

Sean Coughlan Michael Doran

Chief Executive Chairman

Irish Cattle Breeding Federation Society Limited

Financial statements for the year ended 31 December 2018

SOCIETY INFORMATION

COMMITTEE OF MANAGEMENT

Mr. M. Doran (Chairman)
Mr. P. Kelly
Mr. S. O' Leary
Mr. K. Kinsella
Mr. T. Wilson
Mr. T. Fitzgerald
Mr. K. Coffey
Mr. R. Hinchion
Mr. P. Fleming
Mr. V. Gorman
Mr R. Whelan
Mr. M. Ryan
Mr. B. Callanan

Mr. A. Woods (appointed 3 May 2018)

Mr. H. Burns (resigned 3 May 2018)

Dr. G. Ryan (resigned 21 June 2018)

Mr. B. Eivers (appointed 21 June 2018)

SECRETARY Mr. J. Carty,

Department of Agriculture, Food and the Marine,

Pavilion A,

Grattan Business Park,

Portlaoise, Co. Laois.

CHIEF EXECUTIVE Mr. S. Coughlan

SOCIETY'S ADDRESS AND

REGISTERED OFFICE

Highfield House,

Shinagh, Bandon, Co. Cork.

SOLICITORS Hallissey & Partners Solicitors,

41 South Main Street,

Bandon, Co. Cork.

Ronan Daly Jermyn,

2 Park Place, City Gate Park, Mahon Point,

Cork.

BANKERS AIB Bank,

South Main Street,

Bandon, Co. Cork.

AUDITORS Ernst & Young,

Chartered Accountants,

City Quarter, Lapps Quay,

Cork.

COMMITTEE OF MANAGEMENT'S RESPONSIBILITIES STATEMENT for the year ended 31 December 2018

The committee are responsible for preparing the financial statements in accordance with applicable law and regulations.

The Industrial and Provident Societies Acts 1893 to 2018 requires the committee to prepare financial statements for each financial year. Under that law the committee have elected to prepare the financial statements in accordance with accounting standards issued by the Financial Reporting Council and promulgated by the Institute of Chartered Accountants in Ireland, including FRS 102 *The Financial Reporting Standard applicable in the UK and Republic of Ireland* (Generally Accepted Accounting Practice in Ireland).

In preparing these financial statements, the committee are required to:

- Select suitable accounting policies and then apply them consistently;
- Make judgements and estimates that are reasonable and prudent;
- State whether the financial statements have been prepared in accordance with applicable accounting standards, identify those standards, and note the effect and reasons for any material departure from those standards; and
- Prepare the financial statements on the going concern basis unless it is inappropriate to presume that the society will continue in business.

The committee is responsible for keeping proper accounting records that disclose with reasonable accuracy at any time the financial position of the Society and which enables it to ensure that the financial statements are prepared in accordance with Irish Generally Accepted Accounting Practice and with the Industrial and Provident Societies Acts 1893 to 2018. It is also responsible for safeguarding the assets of the Society and hence for taking reasonable steps for the prevention and detection of fraud and other irregularities

On behalf of the Committee of Management

MICHAEL DORAN Chairman PATRICK KELLY Vice Chairman

11 April 2019

INDEPENDENT AUDITOR'S REPORT TO THE MEMBERS OF IRISH CATTLE BREEDING FEDERATION SOCIETY LIMITED

Opinion

We have audited the financial statements of Irish Cattle Breeding Federation Society Limited ('the Society') for the year 31 December 2018, which comprise the Income and Expenditure Account, the Statement of Comprehensive Income, the Statement of Changes in Equity, the Statement of Financial Position, the Statement of Cash Flows and notes to the financial statements, including the summary of significant accounting policies set out in note 1. The financial reporting framework that has been applied in their preparation is Irish Law and Accounting Standards including FRS 102 The Financial Reporting Standard applicable in the UK and Republic of Ireland (Irish Generally Accepted Accounting Practice).

In our opinion the financial statements:

- give a true and fair view of the assets, liabilities and financial position of the Society as at 31 December 2018 and of its profit for the year then ended;
- have been properly prepared in accordance with Irish Generally Accepted Accounting Practice.

Basis for opinion

We conducted our audit in accordance with International Standards on Auditing (Ireland) (ISAs (Ireland)) and applicable law. Our responsibilities under those standards are further described in the Auditor's Responsibilities for the Audit of the Financial Statements section of our report. We are independent of the Society in accordance with ethical requirements that are relevant to our audit of financial statements in Ireland, including the Ethical Standard issued by the Irish Auditing and Accounting Supervisory Authority (IAASA), and we have fulfilled our other ethical responsibilities in accordance with these requirements.

We believe that the audit evidence we have obtained is sufficient and appropriate to provide a basis for our opinion.

Conclusions relating to going concern

We have nothing to report in respect of the following matters, in relation to which ISAs (Ireland) require us to report to you where:

- the directors' use of the going concern basis of accounting in the preparation of the financial statements is not appropriate; or
- the directors have not disclosed in the financial statements any identified material uncertainties that
 may cast significant doubt about the Society's ability to continue to adopt the going concern basis of
 accounting for a period of at least twelve months from the date when the financial statements are
 authorised for issue.

INDEPENDENT AUDITOR'S REPORT TO THE MEMBERS OF IRISH CATTLE BREEDING FEDERATION SOCIETY LIMITED (Continued)

Other information

The directors are responsible for the other information. The other information comprises the information included in the Annual Report other than the financial statements and our Auditor's Report thereon. Our opinion on the financial statements does not cover the other information and, except to the extent otherwise explicitly stated in our report, we do not express any form of assurance conclusion thereon.

In connection with our audit of the financial statements, our responsibility is to read the other information and, in doing so, consider whether the other information is materially inconsistent with the financial statements or our knowledge obtained in the audit or otherwise appears to be materially misstated. If we identify such material inconsistencies or apparent material misstatements, we are required to determine whether there is a material misstatement in the financial statements or a material misstatement of the other information. If, based on the work we have performed, we conclude that there is a material misstatement of this other information, we are required to report that fact.

We have nothing to report in this regard.

Opinions on other matters prescribed by the Industrial and Provident Societies Act 1893 to 2018 As required by section 13(2) of the Industrial and Provident Societies Act 1893 we examined the balance sheets showing the receipts and expenditure, funds and effects of the society, and verified the same with the books, deeds, documents, accounts and vouchers relating thereto, and found them to be correct, duly vouched, and in accordance with law.

Respective responsibilities

Responsibilities of directors for the financial statements

As explained more fully in the Committee of Management's Responsibility Statement set out on page 3, the directors are responsible for the preparation of the financial statements and for being satisfied that they give a true and fair view, and for such internal control as they determine is necessary to enable the preparation of financial statements that are free from material misstatement, whether due to fraud or error.

In preparing the financial statements, the directors are responsible for assessing the Society's ability to continue as a going concern, disclosing, as applicable, matters related to going concern and using the going concern basis of accounting unless management either intends to liquidate the Society or to cease operations, or has no realistic alternative but to do so.

INDEPENDENT AUDITOR'S REPORT TO THE MEMBERS OF IRISH CATTLE BREEDING FEDERATION SOCIETY LIMITED (Continued)

Auditor's responsibilities for the audit of the financial statements

Our objectives are to obtain reasonable assurance about whether the financial statements as a whole are free from material misstatement, whether due to fraud or error, and to issue an Auditor's Report that includes our opinion. Reasonable assurance is a high level of assurance, but is not a guarantee that an audit conducted in accordance with ISAs (Ireland) will always detect a material misstatement when it exists. Misstatements can arise from fraud or error and are considered material if, individually or in the aggregate, they could reasonably be expected to influence the economic decisions of users taken on the basis of these financial statements.

A further description of our responsibilities for the audit of the financial statements is located on the IAASA's website at: http://www.iaasa.ie/getmedia/b2389013-1cf6-458b-9b8f-a98202dc9c3a/Description_of_auditors_responsibilities_for_audit.pdf.

This description forms part of our Auditor's Report.

The purpose of our audit work and to whom we owe our responsibilities

Our report is made solely to the Company's members, as a body, in accordance with section 13 of the Industrial and Provident Societies Act 1893 to 2018. Our audit work has been undertaken so that we might state to the Society's members those matters we are required to state to them in an Auditor's Report and for no other purpose. To the fullest extent permitted by law, we do not accept or assume responsibility to anyone other than the Society and the Society's members, as a body, for our audit work, for this report, or for the opinions we have formed.

Ernst & Young
Chartered Accountants and Statutory Audit Firm

Cork

17 April 2019

INCOME AND EXPENDITURE ACCOUNT for the year ended 31 December 2018

	Note	2018 €	2017 €
Income – continuing operations		13,776,770	13,127,717
Operating expenses		(13,584,437)	(13,062,112)
Operating surplus – continuing operations		192,333	65,605
Interest payable and similar charges Bank interest received	3	(12,465) 945	(19,423) 925
Surplus on ordinary activities before taxation		180,813	47,107
Tax on surplus on ordinary activities	4	(11,626)	(4,740)
Surplus on ordinary activities after taxation		169,187	42,367

Approved by the Committee of Management on 11 April 2019

MICHAEL DORAN Chairman PATRICK KELLY Vice Chairman

STATEMENT OF COMPREHENSIVE INCOME for the year ended 31 December 2018

	Note	2018 €	2017 €
Income and expenditure surplus for the financial year		169,187	42,367
Total comprehensive income for the year		169,187	42,367

STATEMENT OF CHANGES IN EQUITY for the year ended 31 December 2018

		Income and	
	Share	expenditure	
	capital	account	Total
	€	€	€
At 1 January 2017	2,027,530	1,153,558	3,181,088
Surplus for year	-	42,367	42,367
			
At 31 December 2017	2,027,530	1,195,925	3,223,455
Shares issued during the year	800	_	800
Surplus for year	-	169,187	169,187
			
At 31 December 2018	2,028,330	1,365,112	3,393,442
			=======================================

STATEMENT OF FINANCIAL POSITION at 31 December 2018

	Note	2018 €	2017 €
FIXED ASSETS Project development expenditure Tangible fixed assets	5 6	4,554,943 340,218	4,426,208 587,462
		4,895,161	5,013,670
CURRENT ASSETS Stocks Debtors Cash at bank	7 8	344,222 1,594,147 1,984,890	605,392 1,435,508 1,486,570
CREDITORS (amounts falling due within one year)	9	3,923,259 (2,358,234)	3,527,470 (2,130,116)
NET CURRENT ASSETS		1,565,025	1,397,354
TOTAL ASSETS LESS CURRENT LIABILITIES		6,460,186	6,411,024
CREDITORS (amounts falling due after more than one year)	10	-	(220,802)
GOVERNMENT GRANTS	12	(3,066,744)	(2,966,767)
TOTAL ASSETS LESS LIABILITIES		3,393,442	3,233,455
FINANCED BY			
SHAREHOLDERS' FUNDS Share capital Income and expenditure account	14	2,028,330 1,365,112	2,027,530 1,195,925
Shareholders' funds		3,393,442	3,223,455

Approved by the Committee of Management on 11 April 2019

MICHAEL DORAN Chairman PATRICK KELLY Vice Chairman

STATEMENT OF CASH FLOWS for the year ended 31 December 2018

	Note	2018 €	2017 €
NET CASH INFLOW FROM OPERATING ACTIVITIES	15	1,256,032	374,412
INVESTING ACTIVTIES Project development expenditure Payments for tangible fixed assets Project development grants received		(1,633,147) (31,231) 1,120,000	(1,452,511) (46,075) 1,070,000
Net cash flow from investing activities		(554,378)	(428,586)
FINANCING ACTIVTIES Receipts from issue of ordinary share capital Finance lease repaid Net cash flow from financing activities		800 (214,134) ————————————————————————————————————	(214,134) (214,134)
Increase/(decrease) in cash Cash and cash equivalents at 1 January		498,320 1,486,570	(268,308) 1,754,878
Cash and cash equivalents at 31 December	15	1,984,890	1,486,570

NOTES TO THE FINANCIAL STATEMENTS 31 December 2018

ACCOUNTING POLICIES

1.1 Statement of compliance

Irish Cattle Breeding Federation Society Limited is a society registered in Ireland under the Industrial and Provident Societies Act 1893 to 2014. The registered office is Shinagh, Bandon, Co. Cork.

The society's financial statements have been prepared in accordance with applicable accounting standards issued by the Financial Reporting Council and promulgated by the Institute of Chartered Accountants in Ireland, including FRS 102 *The Financial Reporting Standard applicable in the UK and Republic of Ireland* (Generally Accepted Accounting Practice in Ireland).

1.2 Judgements and key sources of estimation uncertainty

The preparation of the financial statements requires management to make judgements, estimates and assumptions that affect the amounts reported for assets and liabilities as at the Statement of Financial Position date and the amounts reported for revenues and expenses during the year. However, the nature of estimation means that actual outcomes could differ from those estimates. The following are the society's key sources of estimation uncertainty:

(a) Project development expenditure

Development expenditure is capitalised in accordance with the accounting policy given below. Initial capitalisation of costs is based on management's judgement that technical and economic feasibility is confirmed, usually when a product development project has reached a defined milestone according to an established project management model. In determining the amounts to be capitalised management makes assumptions regarding the expected future cash generation of the assets, discount rates to be applied and the expected period of benefits.

(b) Impairment of non-financial assets

Where there are indicators of impairment of individual assets, the society performs impairment tests based on fair value less costs to sell or a value in use calculation.

1.3 Significant accounting policies

(a) Accounting convention

The financial statements are prepared under the historical cost convention. The financial statements are expressed in Euro (€).

1. ACCOUNTING POLICIES (Continued)

1.3 Significant accounting policies (continued)

(b) Fixed assets and depreciation

Fixed assets are stated at cost less accumulated depreciation.

Depreciation is calculated on a straight line basis by reference to the expected useful lives as follows:

Office equipment 3 - 5 years
Tully machinery 5 years
Weighing equipment 5 years
BDGP technology 5 years

(c) Project development expenditure

Project development expenditure on clearly defined projects whose commercial outcome can be assessed with reasonable certainty is capitalised. When the development of these commercial projects reaches completion the society provides services to its members in return for fee income. This expenditure is amortised over the useful lives of the projects. Costs relating to fully amortised projects and the related fully amortised government grants are written off after a period of nine years from when the expenditure was incurred.

(d) Government grants

Grants for operating expenditure:

Grants received from the Department of Agriculture, Food and the Marine to fund the operations of the society are credited to the Income and Expenditure Account so as to match them with the expenditure to which they relate.

Grants for project development expenditure:

Grants received towards the cost of project development expenditure are deferred and amortised over the same period in which the related project development expenditure is amortised.

1. ACCOUNTING POLICIES (Continued)

1.3 Significant accounting policies (continued)

(e) Taxation

Corporation tax is provided on taxable profits at the current rates.

Deferred tax is recognised in respect of all timing differences that have originated but not reversed at the balance sheet date where transactions or events have occurred at the balance sheet date that result in an obligation to pay more tax or a right to pay less tax in the future.

Timing differences are temporary differences between profit as computed for taxation purposes and profit as stated in the financial statements which arise because certain items of income and expenditure in the financial statements are dealt with in different periods for taxation purposes.

A net deferred tax asset is regarded as recoverable and therefore recognised only when, on the basis of all available evidence, it can be regarded as more likely than not that there will be suitable taxable profits from which the future reversal of the underlying timing differences can be deducted

(f) Income recognition

Income is recognised on delivery of the service. Where monies are received in advance of the related goods or services being provided, the revenue is deferred until such time as the related performance criteria have been met to recognise the sale.

(g) Operating leases

Operating lease costs are charged to the profit and loss account as incurred, normally on a straight line basis over the lease term.

(h) Pensions

The Society operates a defined contribution pension scheme for certain of its employees and its annual contributions are charged to the incomes statement in the year to which they relate.

(i) Leasing commitments

At the commencement of the lease term, a lessee shall recognise its rights of use and obligations under finance leases as assets and liabilities in its statement of financial position at amounts equal to the fair value of the leased asset or, if lower, the present value of the minimum lease payments, determined at the inception of the lease.

1. ACCOUNTING POLICIES (Continued)

1.3 Significant accounting policies (continued)

(j) Stocks

Stocks have been consistently valued at the lower of cost and net realisable value. Cost is based on actual invoice cost. Net realisable value comprises selling prices less appropriate selling and distribution costs.

(k) Debtors

Known bad debts are written off and specific provision is made for any amounts the recovery of which is considered doubtful.

(I) Cash and cash equivalents

Cash and cash equivalents in the Statement of Financial Position comprise cash at banks and in hand and short term deposits with an original maturity date of three months or less. For the purpose of the Statement of Cash Flows, cash and cash equivalents consist of cash and cash equivalents as defined above, net of outstanding bank overdrafts.

(m) Short-term debtors and creditors

Debtors and creditors with no stated interest rate and receivable or payable within one year are recorded at transaction price. Any losses arising from impairment are recognised in the income statement in other operating expenses.

2.	STAFF COSTS	2018	2017
		€	€
	The staff costs, including costs capitalised in project development, are comprised of:		
	Wages and salaries	3,408,266	3,195,080
	Social welfare costs	361,267	334,753
	Pension costs	274,433	246,440
		4,043,966	3,776,273

2. STAFF COSTS (Continued)

The average number of persons employed by the society in the financial year was 75 (2017: 71) and is analysed into the following categories:

		2018 No.	2017 No.
	Management Administration Technical Fixed term subcontractors	9 6 24 36	9 6 21 35
		75	71
3.	INTEREST PAYABLE AND SIMILAR CHARGES	2018 €	2017 €
	Finance lease interest	12,465	19,423
4.	TAXATION ON PROFIT ON ORDINARY ACTIVITIES	2018 €	2017 €
(a)	Analysis of charge in the year		
	Current tax Corporation tax at 121/2%	11,626	4,740
	Total current tax	11,626	4,740
(b)	Factors affecting tax charge for the year		
	Profits chargeable to corporation tax (121/2%)	163,121	47,108
	Profit on ordinary activities multiplied by the standard rate of tax 121/2%	20,390	4,509
	Effects of: Other adjustments Amounts charged at higher rate of tax	(9,000) 236	- 231
	Total tax charge for the year	11,626	4,740

5.	PROJECT DEVELOPMENT EXPENDITURE	€
	Cost:	
	At 1 January 2018	14,329,786
	Additions	1,665,669
	Elimination of fully amortised costs (b)	(1,634,273)
	At 31 December 2018	14,361,182
	Amortisation:	
	At 1 January 2018	9,903,580
	Charge for the year	1,536,932
	Elimination of fully amortised costs (b)	(1,634,273)
	At 31 December 2018	9,806,239
	Net book value:	
	At 31 December 2018	4,554,943
	At 31 December 2017	4,426,206

- (a) Project development expenditure consists of computer hardware, software consultancy, database and other project costs.
- (b) Fully amortised projects are written off after a period of nine years from when the expenditure was incurred. As the project expenditure is fully amortised the write off has no impact on profits or on the carrying value of projects in the balance sheet.

6. TANGIBLE FIXED ASSETS

	Office	BDGP	Tully	Weighing	
	Equipment	technology	machinery	equipment	Total
	€	€	€	€	€
Cost:					
At 1 January 2018	228,084	1,044,581	123,195	78,748	1,474,608
Additions	31,231	_	-	_	31,231
Transfer to project					
development expenditure	_	-	(46,075)	-	(46,075)
At 31 December 2018	259,315	1,044,581	77,120	78,748	1,459,764
7 K 0 1 D 0 0 0 11 D 0 1 2 0 1 0					
Depreciation:					
At 1 January 2018	222,585	522,290	63,521	78,748	887,144
Charge for the year	13,160	208,916	10,326	_	232,402
At 31 December 2018	235,745	731,206	73,847	78,748	1,119,546

Net book value:					
At 31 December 2018	23,570	313,375	3,723	_	340,218
At 31 December 2017	5,499	522,291	59,674	_	587,464

7.	STOCKS	2018 €	2017 €
	Livestock	238,396	201,182
	Tully consumables	28,550	21,040
	Other consumables	77,276	383,170
		344,222	605,392

Other consumables are comprised of testing kits which are consumed in the provision of the Beef Data and Genomics Programme (BDGP).

The replacement cost of stocks is not considered to be materially different from the balance sheet value.

8.	DEBTORS	2018 €	2017 €
	Trade debtors Prepayments and other debtors Amounts due from related party (note 17) VAT	1,029,482 383,175 181,490	865,109 369,136 198,541 2,722
		1,594,147	1,435,508
9.	CREDITORS (amounts falling due within one year)	2018 €	2017 €
	Trade creditors Obligations under finance leases (note 11) Accruals and deferred income Other creditors PAYE/PRSI Corporation tax VAT	279,545 220,802 1,666,879 - 94,828 11,626 84,554 - 2,358,234	368,635 214,134 1,394,293 44,204 104,110 4,740 - 2,130,116
10.	CREDITORS (amounts falling after more than one year)	2018 €	2017 €
	Obligations under finance leases (note 11)	_	220,802

11.	OBLIGATIONS UNDER FINANCE LEASES	2018 €	2017 €
	Due within one year Due between one and two years	220,802 -	214,134 220,802
		220,802	434,936

12. GOVERNMENT GRANTS

Government grants comprise grants received from the Department of Agriculture, Food and the Marine (DAFM).

	€
Received	
At 1 January 2018	8,798,642
Received during year	1,120,000
Elimination of fully amortised grants (a)	(907,460)
At 31 December 2018	9,011,182
Amortisation	
At 1 January 2018	5,831,875
Credited to the income and expenditure	
account in year	1,020,023
Elimination of fully amortised grants (a)	(907,460)
At 31 December 2018	5,944,439
Net amount	
At 31 December 2018	3,066,744
At 31 December 2017	2,966,767

⁽a) Consistent with the policy for related project expenditure, as outlined in Note 5, fully amortised grants are written off after a period of nine years from when the grant was received. As the grants are fully amortised the write off has no impact on profits or on the balance sheet.

NOTES TO THE FINANCIAL STATEMENTS 31 December 2018 (Continued)

13.	FINANCIAL INSTRUMENTS	2018 €	2017 €
	Financial assets that are debt instrument measured at amortised cost: - Trade debtors	1,029,482	856,109
	Financial liabilities measured at amortised cost: - Finance leases - Trade creditors	220,802 287,169	434,936 368,635
14.	SHARE CAPITAL	2018 €	2017 €
	Authorised:		
	28,768 "A" ordinary shares of €12.697381 each	365,278	365,278
	28,768 "B" ordinary shares of €12.697381 each	365,278	365,278
	28,768 "C" ordinary shares of €12.697381 each	365,278	365,278
	73,696 "D" ordinary shares of €12.697381 each	935,746	935,746
		2,031,580	2,031,580
	Issued and fully paid:		
	28,768 "A" ordinary shares of €12.697381 each	365,278	365,278
	28,768 "B" ordinary shares of €12.697381 each	365,278	365,278
	28,512 "C" ordinary shares of €12.697381 each	362,028	361,228
	73,696 "D" ordinary shares of €12.697381 each	935,746	935,746
		2,028,330	2,027,530
			

All shares rank pari passu in all respects.

15. NOTES TO THE STATEMENT OF CASH FLOWS

(a)	Reconciliation of surplus to net cash inflow from operating activities	2018 €	2017 €
	Surplus before tax for the year	180,813	47,107
	Amortisation of project development		
	Expenditure	1,536,928	1,534,763
	Project development grants amortised	(1,020,023)	(1,016,480)
	Depreciation of tangible fixed assets	232,402	224,506
	Reversal of accumulated depreciation	(7,552)	_
	Corporation tax paid	(4,740)	-
	Movements in working capital:		
	(Increase)/decrease in debtors	(158,639)	95,474
	Decrease/(increase) in stocks	261,170	(257,122)
	Increase/(decrease) in creditors	228,121	(262,108)
	Net cash inflow from operating activities	1,256,032	361,140
(b)	Cook and each aguivalents	0040	0047
(b)	Cash and cash equivalents	2018 €	2017 €
	Cash at bank and in hand	1,984,890	1,486,570

16. PENSIONS AND OTHER POST-RETIREMENT BENEFITS

The society operates a defined contribution pension scheme. The cost charged to the income and expenditure account in the year for the scheme was €274,433 (2017: €246,440).

17. RELATED PARTY TRANSACTIONS

The operations of Sheep Database Limited are administered by Irish Cattle Breeding Federation Society Limited. Costs incurred by the society, on behalf of the company, totalling €150,000 (2017: €160,000) were recharged during the year. The amount due by the company to the society at the year end is included in debtors.

Key management personnel

All committee of management and certain senior employees who have authority and responsibility for planning, directing and controlling the activities of the society are considered to be key management personnel. Remuneration paid includes pension contributions to provide retirement benefits.

Total remuneration in respect of these individuals in 2018 (one member of the committee of management and nine senior employees) is made up of the following components:

- Basic salary cost of €852,045 (2017: €825,696) paid to individuals and which is set at market rates for equivalent roles
- Employer social insurance costs (ancillary to salary costs) which amounted to €92,338 (2017: €88,763)
- Pension benefits paid by the employer to provide retirement benefits amounted to €104,186 (2017: €93,580) for the year.

Total remuneration in respect of 12 non-executive board members paid for their attendance at board meetings during 2018 amounted to €11,065 (2017: €13,824).

18. OPERATING LEASE COMMITMENTS

At the balance sheet date the society had annual commitments of €48,800 in respect of operating leases for premises which expire within three years.

19. APPROVAL OF FINANCIAL STATEMENTS

The financial statements were approved and authorised for issue by the committee of management on 11 April 2019.



Our Farmer & Govern ment Representation







Our Al & Milk Recording Organisations











Our Herdbooks



ABERDEEN-ANGUS ACATILE SOCIETY IBBCS EASBB

CATTLE SOCIETY OF GREAT BRITAIN AND IRELAND

AYRSHIRES"



Irish Charolais
Cattle Society























orwegian Red Cattle Society

MRI Cattle Society of Ireland











































Acknowledging Our Members



HEAD OFFICE:

Highfield House, Shinagh, Bandon, Co. Cork, Ireland

T:+353 (023) 88 20222 F:+353 (023) 88 20229 E:query@icbf.com

www.icbf.com