

5 Year Trend



Print Date: 05-01-2022

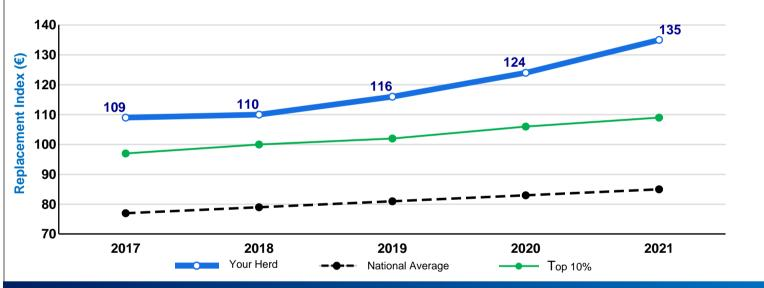
Herd Number:

Evaluation: Nov 2021

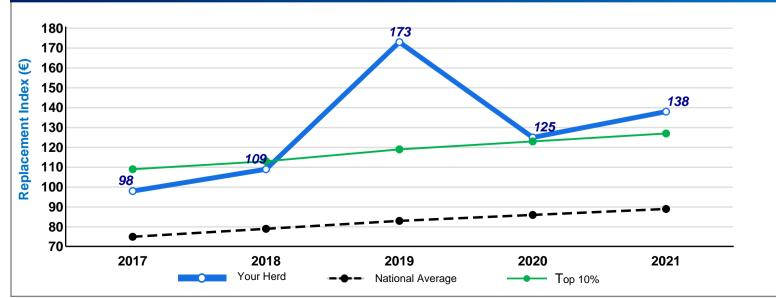
Your Herds Progress Snapshot (2017-2021)							
Improved 1	No Change 📃	Disim	nproved 👢				
1. Replacement Index (Cows)	1 4. C	4. Calves per Cow per Year					
2. Replacement Index (1st Calvers)	5 . H	5. Heifers Calved 22-26 Months					
3. Herd Calving Interval	6. S	6. Six Week Calving Rate Spring					
Cow Numbers Over The Last 5 Years							
*Eigures are taken on 30th lune each year 2017	2018	2010	2020	2021			

*Figures are taken on 30th June each year	2017	2018	2019	2020	2021
*Total Cows	17	26	24	29	30
Average lactation	2.9	3.1	3.8	3.2	3.3

1. Replacement Index (Cows)



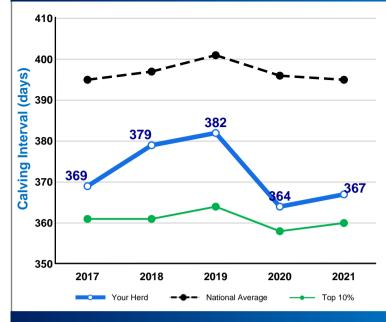
2. Replacement Index (1st Calvers)

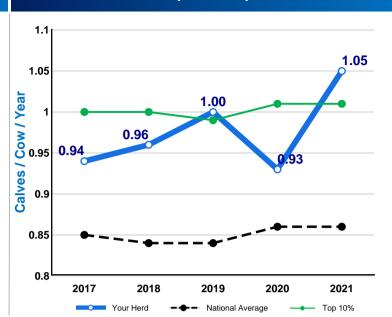


This report has been prepared by ICBF in good faith on the basis of information provided to it. No representation or warranty expressed or implied is made or given by ICBF as to the accuracy, reliability, completeness of this Report. ICBF shall not be liable for any losses (whether direct or indirect), damages, costs or expenses whatsoever, incurred or arising from any use of or reliance on this Report or the information contained in it by any person

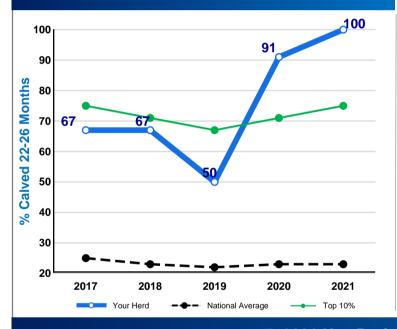
3. Herd Calving Interval

4. Calves per Cow per Year

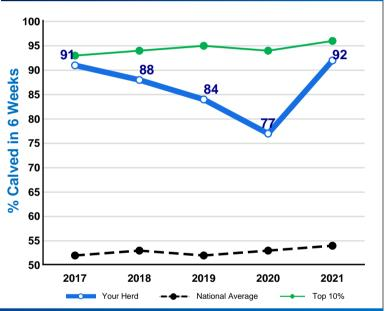




5. Heifers Calved 22-26 Months



6. Six-week Calving Rate Spring



7. 2021 Key Performance Indicators

	Your herd Average	National Average	Top 10%	*Your National rank
1. Replacement Index (Cows)	€135	€85	€109	98%
2. Replacement Index (1st Calvers)	€138	€89	€127	94%
3. Herd Calving Interval	367 days	395 days	360 days	80%
4. Calves per Cow per Year	1.05	0.86	1.01	95%
5. Heifers Calved 22-26 months	100%	23%	75%	N/A
6. Six Week Calving Rate Spring	92%	54%	96%	75%

*Your National rank is out of 100%. eg. 99% means the herd is in the top 1% for that metric.