



## ICBF Weekly Update 31st August 2012

# 1 Important Dates

- **Irish Grasslands Beef Conference & Farm Walk 2012** <u>www.irishgrassland.com</u> − Tuesday 4<sup>th</sup> Sept, Horse & Jockey Hotel. (*Sold out, admission is by ticket only on the day*).
- **↓ ICBF Board Meeting** Thursday 6<sup>th</sup> September, 10:30 to 15:30, ICBF, Highfield House, Shinagh, Bandon, Co. Cork.
- **□ Dairy & Beef Industry Consultation Meetings** Tuesday 9<sup>th</sup> October, *Please note date change*.
- **Interim Sheep Board** − Thursday 20<sup>th</sup> September, 11:00 − 14:00, Killeshin Hotel, Portlaoise. *Please note* − *this date is currently under review*.
- **Launch of Beef Breeding Day at Tully** Tuesday 2<sup>nd</sup> October from 11:00 to 13:00 at Tully.
- **Beef Breeding Day at Tully** − Saturday 10<sup>th</sup> November from 10:00 to 14:00 at Tully. Sponsored by FBD.

#### 2 €uro-Star Enhancements

Activities this week included:

- ♣ Training provided to 115 Teagasc B&T over five centres with associated visits and demonstrations on five farms.
- ♣ Ennis Mart Event on Tuesday night was attended by 700 farmers.
- ♣ Participation in the Irish Limousin Council meeting.

Next week's Irish Grassland Assn Event has been sold out. We are looking forward to meeting beef breeders and beef farmers and discussing the new evaluations with them.

### 3 Semen Sexing

Yesterday, a meeting of EU AI Centre Vets was addressed by the Chief Executive of Sexing Technologies Ltd. I had the pleasure of being in attendance and came away with a few very clear messages:

- ♣ This technology is now improving very rapidly. It has been under development for 25 years.
- ♣ There are two new machines in the pipeline which will have a dramatic impact on the availability of sexed semen.
- Within a year or two we can expect to see sexed semen much more widely available achieving sex ratios of 90 to 95% females (or males, if that is what is desired) and little, if any, drop in conception rates.
- ₩ Watch this space and start thinking about all the implications of the ready availability of sexed semen, albeit at a price, for dairy and beef AI bulls.

## 4 ICBF Board Meeting

Next week (6<sup>th</sup> September) the ICBF Board will meet at Highfield House. This will be my last meeting as Chief Executive. I have prepared, for the Board, a short summary of the key lessons from the 14 years and 7 months that I have served as Chief Executive. I plan to provide a copy of this in next week's Update.

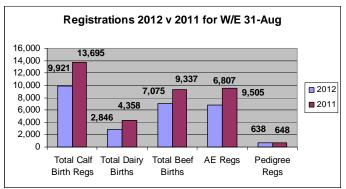
The Board report includes the outcome of the recent Breeding Industry Consultation Meeting, a report on plans for rolling-out the new beef €uro-Star indexes, and a discussion paper on genetic and other defects.

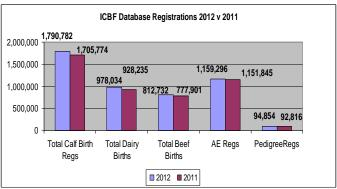






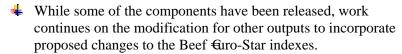
#### 5 Database



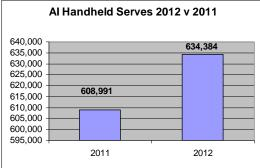


- ♣ The stats above are compiled with the assistance of DAFM AIM systems.
- In the Suckler scheme, the number of 2012 born calves with meal introduced is 114,494, with the number of animals weaned at 15,646.
- BVD test results continue to be received at ICBF and are being processed accordingly. Around 580,000 tissue tags for BVD testing have been purchased at this stage. Around 427,000 samples have been returned at this stage, with a 0.62% BVD Virus Positive rate.
- The new Dairy and Beef bull search on the website has been getting a lot of use following the release of the latest proofs. Over 25,000 individual bull searches have been

logged in the past week.



- Work is continuing on the back-end ICBF web infrastructure with a view to making it more standardised and robust.
- ♣ The graph shows Inseminations recorded on AI Handhelds in 2012compared with 2011.



### 6 Genetic Evaluations

- ♣ New genomic proofs were loaded to the database this week.
- Files are being prepared for the Interbull test run.





# 7 Milk Recording

| National Milk Recording Statistics - Herds, Cows & EDIY 31/08/12 |  |                    |     |  |                                  |                |  |  |  |
|--|--|--------------------|-----|--|----------------------------------|----------------|--|--|--|
| Milk<br>Recording<br>Organisation                                | Total Herds<br>Recorded<br>YTD<br>31/08/12 | Recorded Herds YTD |     | Total No.<br>Cows<br>Recorded<br>YTD<br>31/08/12 | No. EDIY<br>Cows YTD<br>31/08/12 | % Cows<br>EDIY |  |  |  |
| Munster  | 3,733                                      | 1,087              | 29% | 303,675  | 94,763                           | 31%            |  |  |  |
| Progressive  | 2,454                                      | 993                | 40% | 220,658  | 91,343                           | 41%            |  |  |  |
| Tipperary  | 119  | 42                 | 35% | 9,959  | 3,295                            | 33%            |  |  |  |
| Total  | 6,306                                      | 2,122              | 34% | 534,292  | 189,401                          | 35%            |  |  |  |

| Recorded Cows by Milk Recording Organisation - Year on Year Comparison |  |  |  |  |  |  |  |  |
|--|--|--|--|--|--|--|--|--|
| Milk Recording<br>Organisation   | YTD 2011 Cows<br>Recorded 01/01/11 -<br>31/08/11 | YTD 2012 Cows<br>Recorded 01/01/12 -<br>31/08/12 | 2012 vs. 2011 Year on<br>Year Difference (%) |  |  |  |  |  |
| Munster  | 300,357  | 303,675  | 1.1%   |  |  |  |  |  |
| Progressive  | 211,818  | 220,658  | 4.0%   |  |  |  |  |  |
| Tipperary  | 13,053   | 9,959  | -31.1%                                       |  |  |  |  |  |
| Total  | 525,228  | 534,292  | 1.7%   |  |  |  |  |  |

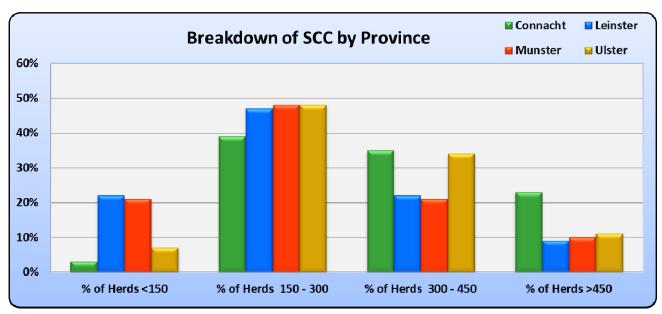
| National Milk Recording Results for the 10 day period, 22-AUG-2012 To 31-AUG-2012 |                       |                      |                  |                    |                  |                      |                   |                |  |
|---|-----------------------|----------------------|------------------|--------------------|------------------|----------------------|-------------------|----------------|--|
| ICBF.   | No. Herds<br>Recorded | No. Cows<br>Recorded | Avg Herd<br>Size | Avg Milk<br>kg/Cow | Average<br>Fat % | Average<br>Protein % | Average<br>F+P kg | Average<br>SCC |  |
|   | Recorded              | Recorded             | Size             | kg/Cow             | ral %            | Protein %            | FTP Kg            | 366            |  |
| Connacht  | 31                    | 1,653                | 53               | 20.0               | 3.89             | 3.38                 | 1.45              | 309            |  |
| Leinster  | 167                   | 12,705               | 76               | 19.2               | 3.91             | 3.44                 | 1.41              | 228            |  |
| Munster   | 572                   | 42,515               | 74               | 18.4               | 3.97             | 3.44                 | 1.36              | 235            |  |
| Ulster  | 44                    | 2,655                | 60               | 21.3               | 3.74             | 3.34                 | 1.50              | 269            |  |
| National Statistics   | 814                   | 59,528               | 73               | 18.8               | 3.94             | 3.44                 | 1.38              | 238            |  |

| SCC Distribution for the 10 day period, 22-AUG-2012 To 31-AUG-2012 |           |          |          |            |            |            |            |         |  |
|--|-----------|----------|----------|------------|------------|------------|------------|---------|--|
| ICBF.  | No. Herds | No. Cows | Avg Herd | % of Herds | % of Herds | % of Herds | % of Herds | Average |  |
|  | Recorded  | Recorded | Size     | <150       | 150 - 300  | 300 - 450  | >450       | SCC     |  |
| Connacht   | 31        | 1,653    | 53       | 3%         | 39%        | 35%        | 23%        | 309     |  |
| Leinster   | 167       | 12,705   | 76       | 22%        | 47%        | 22%        | 9%         | 228     |  |
| Munster  | 572       | 42,515   | 74       | 21%        | 48%        | 21%        | 10%        | 235     |  |
| Ulster   | 44        | 2,655    | 60       | 7%         | 48%        | 34%        | 11%        | 269     |  |
| National Statistics  | 814       | 59,528   | 73       | 20%        | 48%        | 22%        | 10%        | 238     |  |

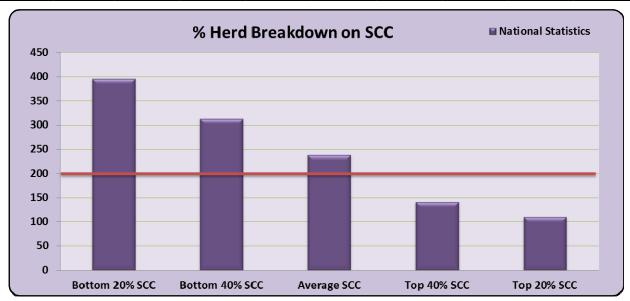








| % Herd Breakdown for the 10 day period, 22-AUG-2012 To 31-AUG-2012 |           |          |          |         |         |         |         |         |  |
|--|-----------|----------|----------|---------|---------|---------|---------|---------|--|
| ICBF.  | No. Herds | No. Cows | Avg Herd | Bottom  | Bottom  | Average | Top 40% | Top 20% |  |
| 1701.000   | Recorded  | Recorded | Size     | 20% SCC | 40% SCC | SCC     | SCC     | SCC     |  |
| Connacht   | 31        | 1,653    | 53       | 401     | 311     | 309     | 164     | 127     |  |
| Leinster   | 167       | 12,705   | 76       | 377     | 314     | 228     | 137     | 107     |  |
| Munster  | 572       | 42,515   | 74       | 399     | 310     | 235     | 140     | 110     |  |
| Ulster   | 44        | 2,655    | 60       | 422     | 337     | 269     | 165     | 123     |  |
| National Statistics  | 814       | 59,528   | 73       | 396     | 313     | 238     | 141     | 110     |  |



Brian Wickham (PhD) Chief Executive, ICBF & Sheep Ireland , Highfield House, Shinagh, Bandon Co. Cork., Phone: +353 238 820 222, Mobile: +353 86 826 9911, Email <a href="mailto:bwickham@icbf.com">bwickham@icbf.com</a>,

Registered Office: Irish Cattle Breeding Federation Society Ltd trading as "ICBF", Highfield House, Shinagh, Bandon, Co Cork. Registered Dublin, Ireland. Registration Number 4914R, Industrial and Provident Societies Acts, 1893 to 1978. Web: <a href="https://www.icbf.com">www.icbf.com</a>.

**Registered Office:** Sheep Database Ltd trading as "Sheep Ireland". Highfield House, Shinagh, Bandon, Co Cork. Registered Dublin, Ireland. Registration Number 465004, Companies Acts 1963 to 2006. Web: <a href="https://www.sheep.ie">www.sheep.ie</a>.

