

Weekly Update 25th March 2011 Page 1 of 4



1 Important Dates

- Breeding Consultation Meeting Wednesday 14th April, Portlaoise. Invitations and Agenda will be distributed in next few days.
- LCBF Board Meeting Thursday 21th April, 10:00 to 12:30 Maldron Hotel, Portlaoise.
- LCBF Board AGM Thursday 21th April, 12:30 to 14:30 Maldron Hotel, Portlaoise.
- **Sheep Ireland AGM** Thursday 21th April, 14:30 to 15:00 Maldron Hotel, Portlaoise.
- **♣ Sheep Ireland Board Meeting** Thursday 21st April, 15:00 to 17:30 Maldron Hotel, Portlaoise.
- **Tully Bull Sale** Monday 25th April, 12:00 to 16:00 Tully Performance Test Centre, Tully.

2 Cattle Board

At its meeting on Thursday this week the ICBF Board:

- Adopted a series of recommendations from the Audit & Finance Sub-Committee dealing the Audited Accounts for 2010 and related matters.
- Was briefed on:
 - The analysis and case that ICBF made for the continuation of a single tag supplier for cattle in Ireland.
 - ICBF's involvement and support of animal health initiatives.
 - Progress with genomics for dairy and beef cattle breeding.

3 Sheep Board

At its meeting on Thursday this week the Board:

- Adopted a series of recommendations from the Audit & Finance Sub-Committee dealing the Audited Accounts for 2010 and related matters.
- Was briefed on:
 - The need for the key database principle of "single point of entry and shared access" to underpin the relationship between Sheep Ireland, Flock Books and sheep breeders.
 - Progress with the priorities for 2011. A copy of the project report is in the publications section of www.sheep.ie.

4 G€N€IR€LAND®

Dairy

Sign-ups and allocations are on-going.

| HERDS SIGNED UP | 630 |
|----------------------------------|--------|
| STRAWS REQUESTED | 26,201 |
| STRAWS ALLOCATED | 20,743 |
| HOLSTEIN PACKS | 387 |
| FRIESIAN PACKS | 22 |
| HOLSTEIN FRIESIAN & FRIESIAN MIX | 112 |
| JERSEY & CROSSBRED PACKS | 94 |





Weekly Update 25th March 2011 Page 2 of 4



MIXED BREED PACKS

34

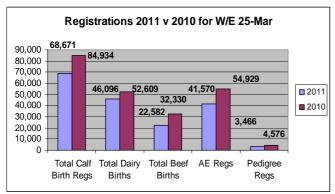
- ♣ There is a large panel of Jersey and Crossbred bulls available.
- **♣** Call 1850 600 900 to order.

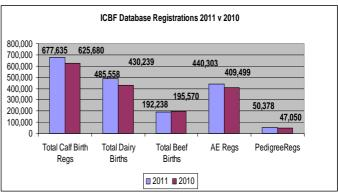
Beef

- 201 herds have signed up so far.
- More details on the bulls are available in the G€N€IR€LAND section of the website.
- **♣** To order straws phone 1850 600 900 or 045 521573.
- ♣ Approx total straws sent out per bull currently available are in the table below.

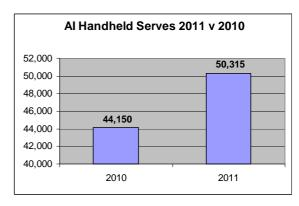
| BREED | AA | BA | BB | СН | СН | СН | HE | LM | LM | PT | SI |
|----------|-----|-----|-----|-----|-----|-----|-----|-----|-----|-----|-----|
| CODE | MLJ | KCE | BZP | CSQ | LGL | DZP | GCT | CZH | ERE | CBQ | SXD |
| # STRAWS | 375 | 435 | 130 | 225 | 599 | 55 | 135 | 600 | 530 | 220 | 140 |

5 Database





- ♣ The stats above are compiled with the assistance of DAFF AIM systems.
- ↓ In the Suckler scheme, the number of 2010 born calves with meal introduced is 588,293 with the number of animals weaned at 509.376.
- 4 As the newly launched genotyping process progresses, on-going development tweaks are being carried out. Farmer requests continue to be processed on a daily basis.
- ♣ Developments on a number of updates to the Sire Advice programme have been completed. Testing will be completed early next week.
- ↓ Testing on a new authorisation module for farmers and their service providers is on-going. This will give farmers more flexibility and control in providing authorisation to others to see their data.
- Further developments on the beef slaughter report took place this week. Final testing is now under way.
- Work is on-going in establishing electronic links to the commercial animal health laboratories.
- ♣ The graph shows Inseminations recorded on AI Handhelds in 2011compared with 2010.







Weekly Update 25th March 2011 Page 3 of 4



6 Genetic Evaluations

♣ Genetic evaluations are underway for the April update which will be a full update of information across all traits. Data has been sent to the INTERBULL centre for participation in the International evaluation for milk production and fertility traits. Anticipated release date is April 11.

7 Milk Recording

| National Milk Recording Results by County - 10 day Period 15/03/11 to 25/03/11 | | | | | | | | |
|--|--------------------------|----------------------|-------------------------|-----------------------------------|------------------|-------------------------|---------------------|----------------|
| | No. Herds Recorded | No. Cows Recorded | Average Herd Size | Average 24hr Milk kg/Cow | Average Fat % | Average Protein % | Average F + P kg | Average SCC |
| CARLOW | 7 | 364 | 52 | 24.2 | 3.88 | 3.30 | 1.74 | 352 |
| CAVAN | 11 | 503 | 46 | 26.9 | 4.02 | 3.17 | 1.93 | 285 |
| CLARE | 11 | 583 | 53 | 28.8 | 3.90 | 3.31 | 2.08 | 246 |
| CORK STH | 240 | 13,864 | 58 | 25.3 | 4.19 | 3.40 | 1.92 | 323 |
| CORK NTH | 173 | 9,584 | 55 | 26.8 | 4.21 | 3.38 | 2.03 | 276 |
| DONEGAL | 8 | 305 | 38 | 28.3 | 4.17 | 3.20 | 2.09 | 263 |
| DUBLIN | 5 | 408 | 82 | 26.8 | 4.23 | 3.34 | 2.03 | 279 |
| GALWAY | 19 | 945 | 50 | 28.1 | 3.85 | 3.25 | 2.00 | 390 |
| KERRY | 115 | 5,106 | 44 | 26.4 | 3.97 | 3.26 | 1.91 | 325 |
| KILDARE | 18 | 1,155 | 64 | 26.4 | 4.04 | 3.34 | 1.95 | 357 |
| KILKENNY | 19 | 1,325 | 70 | 27.1 | 4.00 | 3.24 | 1.96 | 193 |
| LAOIS | 20 | 1,360 | 68 | 25.5 | 4.01 | 3.30 | 1.86 | 322 |
| LEITRIM | 4 | 195 | 49 | 20.8 | 3.68 | 3.19 | 1.43 | 305 |
| LIMERICK | 101 | 4,869 | 48 | 27.6 | 3.94 | 3.36 | 2.01 | 334 |
| LONGFORD | 3 | 118 | 39 | 18.4 | 4.16 | 3.40 | 1.39 | 402 |
| LOUTH | 10 | 710 | 71 | 24.4 | 3.82 | 3.25 | 1.73 | 455 |
| MAYO | 21 | 941 | 45 | 25.4 | 3.92 | 3.42 | 1.86 | 350 |
| MEATH | 29 | 1,677 | 58 | 26.1 | 4.01 | 3.29 | 1.91 | 364 |
| MONAGHAN | 8 | 354 | 44 | 27.4 | 3.48 | 3.12 | 1.81 | 471 |
| OFFALY | 13 | 660 | 51 | 24.8 | 4.18 | 3.27 | 1.85 | 425 |
| ROSCOMMON | 3 | 167 | 56 | 23.0 | 3.92 | 3.46 | 1.70 | 603 |
| SLIGO | 7 | 207 | 30 | 28.2 | 3.56 | 3.37 | 1.95 | 328 |
| TIPPERARY NTH | 24 | 1,459 | 61 | 25.0 | 4.16 | 3.24 | 1.85 | 317 |
| TIPPERARY STH | 28 | 1,467 | 52 | 25.1 | 4.09 | 3.34 | 1.86 | 304 |
| WATERFORD | 32 | 2,807 | 88 | 24.9 | 4.40 | 3.33 | 1.92 | 283 |
| WESTMEATH | 6 | 425 | 71 | 27.1 | 3.80 | 2.91 | 1.82 | 253 |
| WEXFORD | 39 | 2,345 | 60 | 25.9 | 4.08 | 3.30 | 1.91 | 272 |
| WICKLOW E | 7 | 575 | 82 | 22.0 | 3.76 | 3.20 | 1.53 | 258 |
| WICKLOW W | 1 | 151 | 151 | 37.3 | 3.09 | 2.96 | 2.26 | 349 |
| | No. Herds Recorded | No. Cows Recorded | Average Herd Size | Average 24hr Milk kg/Cow | Average Fat % | Average Protein % | Average F + P kg | Average SCC |
| National | 982 | 54,629 | 60 | 26.0 | 3.95 | 3.27 | 1.88 | 334 |





Weekly Update 25th March 2011 Page 4 of 4



| National Milk Recording Averages by Province - 10 day Period 15/03/11 to 25/03/11 | | | | | | | | |
|---|--------------------------|----------------------|-------------------------|-----------------------------------|------------------|-------------------------|---------------------|----------------|
| Provincial | No. Herds Recorded | No. Cows Recorded | Average Herd Size | Average 24hr Milk kg/Cow | Average Fat % | Average Protein % | Average F + P kg | Average SCC |
| Munster | 724 | 39,739 | 55 | 26.2 | 4.11 | 3.33 | 1.95 | 301 |
| Leinster | 177 | 11,273 | 64 | 25.8 | 3.90 | 3.24 | 1.84 | 329 |
| Connacht | 54 | 2,455 | 45 | 25.1 | 3.79 | 3.34 | 1.79 | 395 |
| Ulster | 27 | 1,162 | 43 | 27.5 | 3.89 | 3.16 | 1.94 | 340 |

| National Milk Recording Statistics - Herds, Cows & EDIY 25/03/11 | | | | | | | | |
|--|--|-----------------------------------|-----------------|--|----------------------------------|----------------|--|--|
| Milk Recording Organisation | Total Herds Recorded YTD 25/03/11 | No. EDIY Herds YTD 25/03/11 | % Herds EDIY | Total No. Cows Recorded YTD 25/03/11 | No. EDIY Cows YTD 25/03/11 | % Cows EDIY | | |
| Munster | 1,863 | 225 | 12% | 102,343 | 13,980 | 14% | | |
| Progressive | 1,298 | 306 | 24% | 88,230 | 20,721 | 23% | | |
| Tipperary | 33 | 2 | 6% | 1,825 | 102 | 6% | | |
| Connacht | 70 | 6 | 9% | 3,656 | 326 | 9% | | |
| Total | 3,264 | 539 | 17% | 196,054 | 35,129 | 18% | | |

| Recorded Cows by Milk Recording Organisation - Year on Year Comparison | | | | | | | |
|--|--|--|---|--|--|--|--|
| Milk Recording Organisation | YTD 2010 Cows Recorded 01/01/10 - 25/03/10 | YTD 2011 Cows Recorded 01/01/11 - 25/03/11 | 2011 vs. 2010 Year on Year Difference (%) | | | | |
| Munster | 91,902 | 102,343 | 10.2% | | | | |
| Progressive | 82,629 | 88,230 | 6.3% | | | | |
| Tipperary | 1,435 | 1,825 | 21.4% | | | | |
| Connacht | 4,047 | 3,656 | -10.7% | | | | |
| Total | 180,013 | 196,054 | 8.2% | | | | |

Brian Wickham (PhD) Chief Executive, ICBF & Sheep Ireland, Highfield House, Shinagh, Bandon Co. Cork., Phone: +353 238 820 222, Mobile: +353 86 826 9911, Email bwickham@icbf.com,

Registered Office: Irish Cattle Breeding Federation Society Ltd trading as "ICBF", Highfield House, Shinagh, Bandon, Co Cork. Registered Dublin, Ireland. Registration Number 4914R, Industrial and Provident Societies Acts, 1893 to 1978. Web: www.icbf.com.

Registered Office: Sheep Database Ltd trading as "Sheep Ireland". Highfield House, Shinagh, Bandon, Co Cork. Registered Dublin, Ireland. RegistrationNumber 465004, Companies Acts 1963 to 2006. Web: www.sheep.ie.

